

Date: 13/07/2024

Qty. | Description

1 CRE 20-7 A-F-A-E-HQQE



Note! Product picture may differ from actual product

Product No.: 98484709

Vertical, multistage centrifugal pump with inlet and outlet ports on same the level (inline). The pump head and base are in cast iron – all other wetted parts are in stainless steel. A cartridge shaft seal ensures high reliability, safe handling, and easy access and service. Power transmission is via a rigid split coupling. Pipe connection is via DIN flanges.

The pump is fitted with a 3-phase, fan-cooled asynchronous motor. The motor includes a frequency converter and PI controller in the motor terminal box. This enables continuously variable control of the motor speed, which again enables adaptation of the performance to a given requirement. An operating panel on the motor terminal box enables setting of required setpoint as well as setting of pump to "Min." or "Max." operation or to "Stop". The operating panel has indicator lights for "Operation" and "Fault".

Communication with the pump is possible by means of Grundfos GO Remote (accessory). The remote control enables further settings as well as reading out of a number of parameters such as "Actual value", "Speed", "Power input" and total "Power consumption".

The terminal box holds terminals for these connections:

- pump start/stop input (potential-free contact)
- remote setpoint setting via analog signal, 0-10 V, 0(4)-20 mA
- 10 V voltage supply for setpoint potentiometer, Imax = 5 mA
- three analog sensor inputs, 0-10 V, 0(4)-20 mA
- 24 V voltage supply for sensor, Imax = 40 mA
- one analog output
- three digital inputs
- two Pt100 inputs
- two potential-free fault signal relays with changeover contact, reporting "Fault", "Operation" or "Ready"
- RS-485 GENIbus connection
- interface for Grundfos CIM fieldbus module.

Liquid:

Pumped liquid: Water
Liquid temperature range: -20 .. 120 °C
Selected liquid temperature: 20 °C
Density: 998.2 kg/m³

Technical:

Pump speed on which pump data are based: 3528 rpm

Rated flow: 25.3 m³/h
Rated head: 119.9 m
Pump orientation: Vertical
Shaft seal arrangement: Single
Code for shaft seal: HQQE

Approvals: CE,EAC,UKCA,SEPRO

Approvals for drinking water: WRAS,ACS
Curve tolerance: ISO9906:2012 3B

Materials:

Base: Cast iron



Date: 13/07/2024

Qty. | Description

1 EN 1561 EN-GJL-200

ASTM A48-25B

Impeller: Stainless steel

EN 1.4301 AISI 304

Bearing: SIC

Installation:

Maximum ambient temperature: 40 °C Maximum operating pressure: 16 bar

Max pressure at stated temp: 16 bar / 120 °C

16 bar / -20 °C

Type of connection: DIN
Size of inlet connection: DN 50
Size of outlet connection: DN 50
Pressure rating for connection: PN 25
Flange size for motor: FF300

Electrical data:

Motor standard: IEC

Motor type: 160MD

Rated power - P2: 15 kW

Power (P2) required by pump: 15 kW

Over/undersize motor: Standard motor size

Mains frequency: 50 Hz

 Rated voltage:
 3 x 380-480 V

 Rated current:
 30.0-26.0 A

 Cos phi - power factor:
 0.91-0.86

 Rated speed:
 480-3540 rpm

IE Efficiency class:IE3Motor efficiency at full load:91.9 %Number of poles:2Enclosure class (IEC 34-5):IP55Insulation class (IEC 85):F

Motor No: 85901025

Controls:

Frequency converter: Built-in Pressure sensor: N

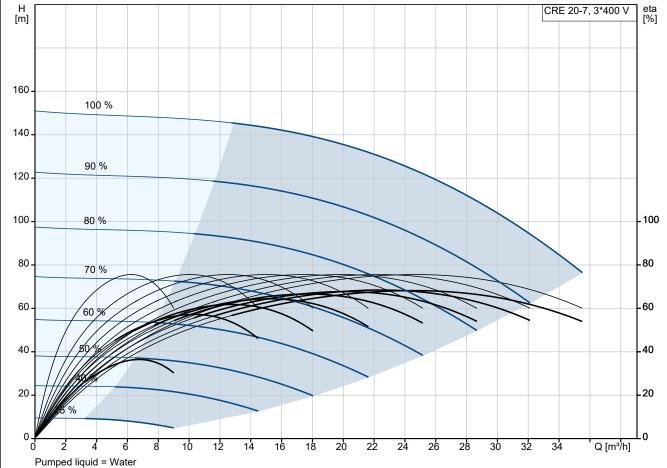
Others:

Terminal box position: 6
Minimum efficiency index, MEI ≥: 0.70
Net weight: 205 kg
Gross weight: 256 kg
Shipping volume: 0.819 m^3

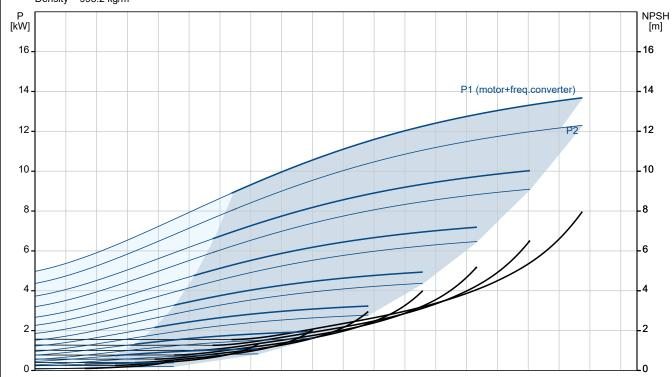


Date: 13/07/2024

98484709 CRE 20-7 A-F-A-E-HQQE 50 Hz



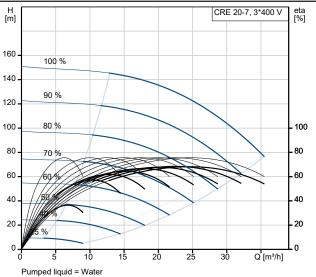
Liquid temperature during operation = 20 °C Density = 998.2 kg/m³



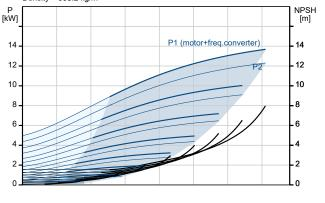


Date: 13/07/2024

Description	Value
General information:	14.40
Product name:	CRE 20-7
	A-F-A-E-HQQE
Product No:	98484709
EAN number:	5711495921101
Technical:	
Pump speed on which pump data are based:	3528 rpm
Rated flow:	25.3 m³/h
Rated head:	119.9 m
Maximum head:	149 m
Stages:	7
Impellers:	7
Number of reduced-diameter impellers:	0
Low NPSH:	N
Pump orientation:	Vertical
Shaft seal arrangement:	Single
Code for shaft seal:	HQQE CE,EAC,UKCA,SEPRO
Approvals:	CE,EAC,UKCA,SEPRO
Approvals for drinking water:	WRAS,ACS
Curve tolerance:	ISO9906:2012 3B
Pump version:	A
Model:	A
Materials:	
Base:	Cast iron
Base:	EN 1561 EN-GJL-200
Base:	ASTM A48-25B
Impeller:	Stainless steel
Impeller:	EN 1.4301
Impeller:	AISI 304
Material code:	A
Code for rubber:	E SIC
Bearing: Installation:	510
Maximum ambient temperature:	40 °C
Maximum operating pressure:	16 bar
Max pressure at stated temp:	16 bar / 120 °C
Max pressure at stated temp:	16 bar / -20 °C
Type of connection:	DIN
Size of inlet connection:	DN 50
Size of outlet connection:	DN 50
Pressure rating for connection:	PN 25
Flange size for motor:	FF300
Connect code:	F
Liquid:	
Pumped liquid:	Water
Liquid temperature range:	-20 120 °C
Selected liquid temperature:	20 °C
Density:	998.2 kg/m³
Electrical data:	
Motor standard:	IEC
Motor type:	160MD
Rated power - P2:	15 kW
Power (P2) required by pump:	15 kW
Over/undersize motor:	Standard motor size
Mains frequency:	50 Hz
Rated voltage:	3 x 380-480 V
Rated current:	30.0-26.0 A



Pumped liquid = Water Liquid temperature during operation = 20 °C Density = 998.2 kg/m³





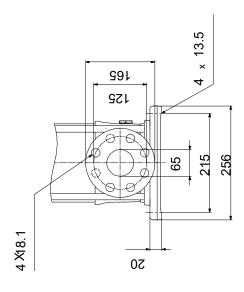
Date: 13/07/2024

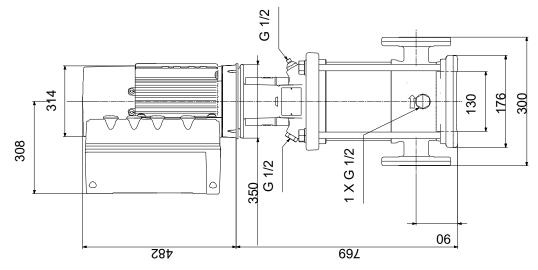
Description	Value
Cos phi - power factor:	0.91-0.86
Rated speed:	480-3540 rpm
IE Efficiency class:	IE3
Motor efficiency at full load:	91.9 %
Number of poles:	2
Enclosure class (IEC 34-5):	IP55
Insulation class (IEC 85):	F
Built-in motor protection:	YES
Motor No:	85901025
Controls:	
Function Module:	ADVANCED I/O
Frequency converter:	Built-in
Pressure sensor:	N
Others:	
Terminal box position:	6
Minimum efficiency index, MEI ≥:	0.70
Net weight:	205 kg
Gross weight:	256 kg
Shipping volume:	0.819 m³
Config. file no:	95139527



13/07/2024 Date:

98484709 CRE 20-7 A-F-A-E-HQQE 50 Hz





Note! All units are in [mm] unless others are stated. Disclaimer: This simplified dimensional drawing does not show all details.